Little Pilgrims in God's World

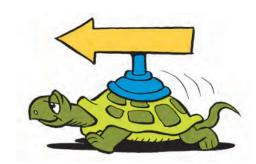


ACTIVITY BOOK

Copyright © 2011 by Christian Liberty Press

Printing 2020

All rights reserved. No part of this activity book may be reproduced or transmitted in any form or by any means, electronic or mechanical, without written permission from the publisher.



A publication of

Christian Liberty Press

502 West Euclid Avenue Arlington Heights, Illinois 60004

www.christianlibertypress.com



Developed from *Little Pilgrims in God's World* by Jeff and Stephanie Dennison Layout and editing by Edward J. Shewan Illustrations by Vic Lockman Copyediting by Diane C. Olson Cover images © DesignPics 2011

Pete Stec, front cover Carson Ganci, back cover

Cover design by Bob Fine



Scripture references are conformed to The Holy Bible, New King James Version @1982, Thomas Nelson, Inc., so that modern readers may gain greater comprehension of the Word of God.

ISBN 978-1-932971-56-9



Contents

UNIT 1	God's Special People Lessons 1 through 3	1
UNIT 2	Creation Lessons 4 through 17	3
UNIT 3	The Little Pilgrim Lessons 18 through 28	.19
UNIT 4	The Little Pilgrim's Family Lessons 29 through 40	.35
UNIT 5	The Little Pilgrim and Church Lessons 41 through 49	.52
UNIT 6	The Little Pilgrim and Society Lessons 50 through 56	.67
UNIT 7	The Little Pilgrim in the World Lessons 57 through 68	.77
UNIT 8	Jesus, the Perfect Pilgrim	.87

How To Use the Textbook

Start by reading each lesson to your student; then have him write the answers to the questions on a sepa-

rate sheet of paper or say them orally. At the end of each lesson you will find at least one activity, which will reinforce the lesson. Most of the activities can be found in this *Activity Book*. The activities are quite varied, sometimes involving coloring, cutting, building, writing, etc. There are also additional activities included with each lesson, depending on how much time one has and the interest level of the student.

All lessons have a recurring activity under Something Else To Do that uses the Bible verses found at the beginning of each lesson. Each lesson contains a Bible verse with some words in bold-faced type. The student may memorize those parts of the verse in bold-faced type. The Bible verses are also found at

the back of this *Activity Book* beginning on page 93 and can be removed. A suggestion for the memorization of the verses is to punch a hole in the upper left-hand corner of each verse card and put a metal ring about an inch in diameter through it. Subsequent verses can then be added to the ring so that the student has them all together for further review.

Some lessons also contain activities under **Something Else To Do** that are optional and are intended to further reinforce the concepts introduced in the lesson. One such activity is playing the Memory Game using the **vocabulary words**, which the student will be shown throughout the book. The vocabulary

words and definitions for the Memory Game can be found at the back of this *Activity Book* beginning on page 105. They may be removed and kept together for further use. The teacher may choose to use these cards as a fun way to learn the vocabulary words. Teacher and student can decide how many cards they want to use at a time, gradually adding more cards to the game once previous vocabulary words are mastered.

Finally, Further Study is an optional activity that is meant to be a platform to further research and study of people, places, and concepts. Often the Internet is recommended, including books and suggested visits to the library, museum, zoo, and so forth.

May the Lord Jesus Christ help the student gain an appreciation for the work of God in his heart, family, church, society, and world.

Jeff and Stephanie Dennison April 2011



UNIT 4: The Little Pilgrim's Family

LESSON 29 Activities

- On blank paper, draw a picture of a family member or glue his or her photo. How much do you love this person? What do you love about this person?
- Color the picture of Cain and Abel.



SOMETHING ELSE TO DO

Memorize Mark 3:35 (NKJV).

For whoever does the will of God is My brother and My sister and mother.



LESSON 30 Activity

What are the children doing in each of these pictures? Put an "X" on the pictures that show someone being selfish.



SOMETHING ELSE TO DO

- Learn Matthew 22:37–40 (NKJV). Memorize the words in **bold**.
 - Jesus said to him, "'You shall love the LORD your God with all your heart, with all your soul, and with all your mind.' This is the first and great commandment. And the second is like it: 'You shall love your neighbor as yourself.' On these two commandments hang all the Law and the Prophets."
- Learn the meaning of the vocabulary word "selfish." Add the word selfish to your Memory Game.
- Think of different ways you can serve someone in your family. Choose one way to serve, and then serve one family member this week.

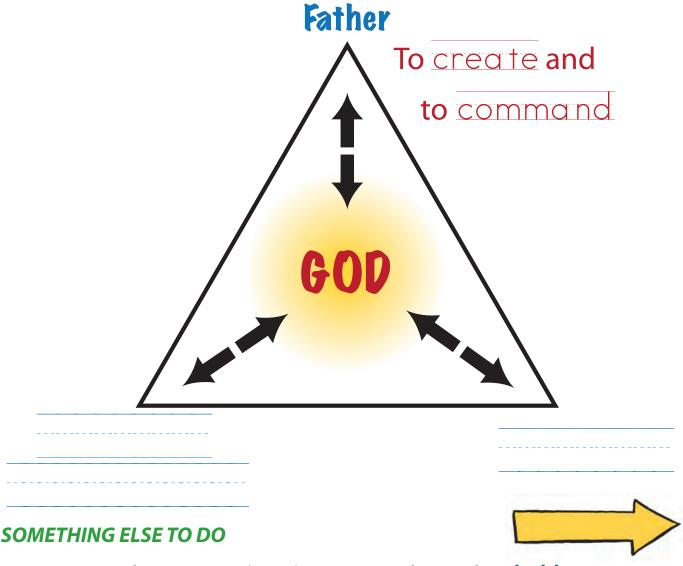
FURTHER STUDY:

- Read Luke 10:30–37. This story is called the parable of the Good Samaritan.
 - ➤ What happened to the man who went down from Jerusalem to Jericho?
 - ➤ Who came by first? What did he do to help the man?
 - **○** Who came by second? What did he do to help the man?
 - ➤ Who came by third? What did he do to help the man?
 - **⊃** What did the Good Samaritan do the next day when he had to leave?
 - ➤ Which one was a neighbor to the man who fell among the thieves?
 - → How does this parable help us understand Mark 12:33?
- As time permits, you may choose to go over other examples in the Bible of people who served others.
 - **⊃** Joseph serves Potiphar (Genesis 39:1–6)
 - Ruth serves her mother-in-law, Naomi (Ruth 1:15–18; 2:11, 12)
 - **⊃** Jesus serves the disciples by washing their feet (John 13:1–5)
 - The early church in Acts (Acts 2:42–47)



LESSON 31 Activities

- Look at some ice cubes; do they feel cold? See what comes from the teakettle; what is it called? (*steam*) Then turn on the water from the faucet. All three of these are water, but they have different forms—solid, gas, and liquid.
- In the same way, God shows Himself to us as the Father, the Son, and the Holy Spirit. He is called the Trinity—one God, but three Persons.
- Fill in the other two Persons of the Trinity. (*Answers*: Holy Spirit, Son)



Learn Matthew 3:16–17 (NKJV). Memorize the words in **bold**.

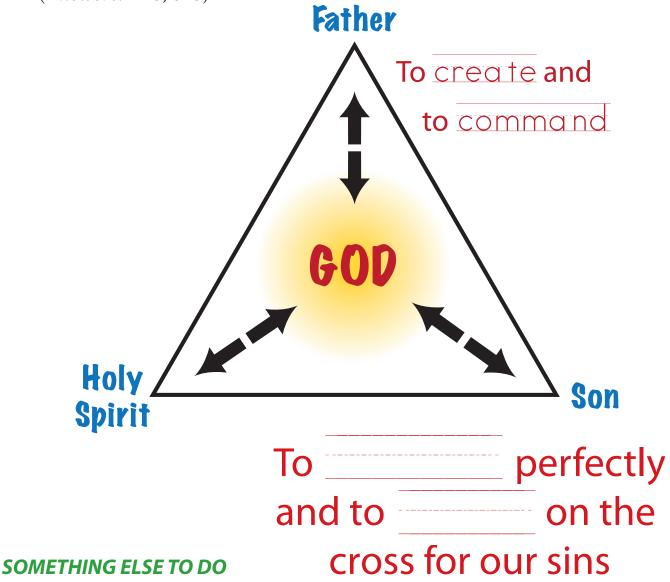
When He had been baptized, Jesus came up immediately from the water; and behold, the heavens were opened to Him, and He saw the Spirit of God descending like a dove and alighting upon Him. And suddenly a voice came from heaven, saying, "This is My beloved Son, in whom I am well pleased."

FURTHER STUDY:

Read *3 in 1: A Picture of God* by Joanne Marxhausen. Use an apple as you read the book to help illustrate the Trinity.

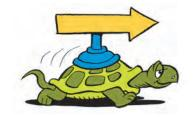
LESSON 32 Activity

Fill in the jobs of Jesus, the Son of God, on the Trinity triangle. (*Answers*: live, die)



Memorize John 14:26 (NKJV).

But the Helper, the Holy Spirit, whom the Father will send in My name, He will teach you all things, and bring to your remembrance all things that I said to you.



Copyright © 2011 Christian Liberty Press


Name some things and chores you have to do. Fill out the job chart. You may copy the chart below or make your own.

	Sunday	Monday	Tuesday	Wednesday	Thursday	Friday	Saturday
Make my bed							
Brush my teeth							
Get dressed							
Devotions with Dad							
Do my homework							
Pick up my toys							
Set & clear the table							

⊃ Put a star or sticker in the correct square once you complete each job or responsibility. Be sure to put it under the right day of the week.

LESSON 33 Activities

Color the picture of Adam and Eve in the heart.



Interview your mom and dad (or grandparents or a married couple that you know) about their marriage.

A few easy ways to record the answers are by using a video phone, digital camcorder, or some kind of recording device.

Here are some questions to ask, but you may make up your own.

- → How long have you been married?
- **⊃** What do you love most about being married?
- ➤ What is the hardest thing about being married?
- **⊃** What have you learned since being married?

SOMETHING ELSE TO DO

Learn Ephesians 5:33 (NKJV). Memorize the words in **bold**.

Let each one of you in particular so love his own wife as himself, and let the wife see that she respects her husband.

LESSON 34 Activity

Your teacher will read each of the following sentences to you. Then you write an "H" if the sentence is true for a husband or "W" if it is true for his wife.

L	Love your wife as yourself.
	Honor and obey your husband.
\	You are to serve and take care of your wife.
	You should be willing to lay down your life for your wife.
١	You are to help your husband.



SOMETHING ELSE TO DO

Learn Ephesians 5:25–27 (NKJV). Memorize the words in **bold**.

Husbands, love your wives, just as Christ also loved the church and gave Himself for her, that He might sanctify and cleanse her with the washing of water by the word, that He might present her to Himself a glorious church, not having spot or wrinkle or any such thing, but that she should be holy and without blemish.

Learn the meaning of the vocabulary word "bride." Add the word bride to your Memory Game.

FURTHER STUDY:

- Read Ephesians 5:28–33. This is what the Bible teaches about marriage.
 - → How should a husband love his wife? (verses 28–29)
 - ➤ What should a man do when he gets married? (verse 31)
 - **○** What is the great mystery that Paul is speaking about? (verse 32)
 - → How should a husband love his wife? (verse 33a)
 - → How should a wife love her husband? (verse 33b)
- If time permits, study Colossians 3:18–19; 1 Peter 3:1, 7.





LESSON 35 Activities

- Parents are to love their children more than themselves. How do your parents show their love to you? Think of ways to thank them for the love that they give to you. You can make a card, draw a picture, or make a gift for them.
- Color the picture of the child and his parents reconciled (*brought back together in love and forgiveness*). When have your parents forgiven you?



SOMETHING ELSE TO DO

Memorize Ephesians 6:4 (NKJV).

Fathers, do not provoke your children to wrath, but bring them up in the training and admonition of the Lord.

Learn the meaning of the vocabulary word "discipline." Add the word discipline to your Memory Game.

LESSON 36 Activity

How have your parents obeyed God's command to "be fruitful and multiply"? Make a collage using family photographs or by drawing pictures of yourself and your siblings.

SOMETHING ELSE TO DO

Memorize Hebrews 12:6 (NKJV).

Be Fruitful and Multiply

So God created man in His own image; in the image of God He created him; male and female He created them.

Then God blessed them, and God said to them, "Be fruitful and multiply; fill the earth and subdue it; have dominion over the fish of the sea, over the birds of the air, and over every living thing that moves on the earth."

Genesis 1:27-28

For whom the Lord loves He chastens, and scourges every son whom He receives.


FURTHER STUDY:

- Rules of the Home:
 - ➤ What are some of the rules your parents have in the house?
 - → How do these rules show that your parents love you?

Be Kind and Tender-Hearted

And be ye kind one to another, tenderhearted, forgiving one another, even as God for Christ's sake hath forgiven you.

Ephesians 4:32

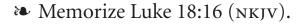


LESSON 37 Activity

Color the picture of the little children giving their hearts to Jesus.



SOMETHING ELSE TO DO






But Jesus called them to Him and said, "Let the children come to Me, and do not forbid them; for of such is the kingdom of God."

LESSON 38 Activities

- God has given us wonderful promises that we know that He will keep. Let us read John 14:2–3, and you write down the promise Jesus made.
- ▶ Draw a picture of what you think heaven looks like.



Let us read 1 Corinthians 10:13. How does God help us when we are tempted? (cf. Romans 5:12–14)

SOMETHING ELSE TO DO

Memorize Deuteronomy 31:6 (NKJV).

Be strong and of good courage, do not fear nor be afraid of them; for the LORD your God, He is the One who goes with you. He will not leave you nor forsake you.

FURTHER STUDY:

- Read Luke 18:15–17.
 - **⊃** Whom did the people bring to Jesus? (verse 15a)
 - ➤ What did the disciples do to the people? (verse 15b)
 - **⊃** But what did Jesus say to His disciples? (verse 16)
 - **⊃** How should we receive the kingdom of God? (verse 17)

LESSON 39 Activities

- Remove the next page from this *Activity Book*, cut out the verse, and color the word "honor." Glue the verse onto cardboard or poster board and hang it in your room. Pray that God will help you to honor and obey your parents.
- Cut out the "cross bookmark" on the next page. Glue the cross to cardboard or poster board. Next, color and decorate it; then give the cross bookmark to your parents or someone else you love.

SOMETHING ELSE TO DO

Memorize Exodus 20:12 (NKJV).

Honor your father and your mother, that your days may be long upon the land which the LORD your God is giving you.

Learn the meaning of the vocabulary word "honor." Add the word **honor** to your Memory Game.

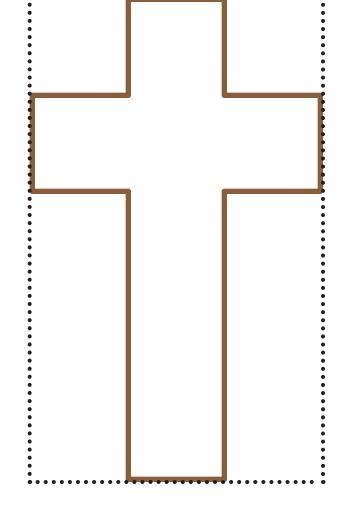


HONOR

Honor your father and your mother, that your days may be long upon the land which the LORD your God is giving you.

Exodus 20:12

- Cut out the Bible verse above.
- Cut along the dotted line.
- Color the word "HONOR" blue.
- Glue it to a piece of poster board.
- Hang it in your room.
- Cut out the bookmark at the right.
- Cut along the dotted line.
- Color and decorate the cross.
- Give it to someone you love.



LESSON 40 Activities

Color the word "serve" red.



- How can you serve your brother? Your sister? Your mom? Your dad? Your neighbor? Your friend?
- Color the picture of Christ's death on the cross.



How did Christ serve His special people by dying and rising from the dead? (Romans 5:8–11)

SOMETHING ELSE TO DO

Memorize 3 John 1:4 (NKJV).

I have no greater joy than to hear that my children walk in truth.

Think of ways you can serve others. Do it right away!

UNIT 5: The Little Pilgrim and Church

LESSON 41 Activities

- Color the pictures for the "Faith Booklet" on the next page. Cut out each man and woman of faith. Then staple them together to make a booklet.
- Read the following passages. How do these people of faith reflect God's light? Can you guess which story goes with each picture in your "Faith Booklet"?
 - ➤ Noah (Genesis 6–9:17)
 - **⊃** Sarah (Genesis 21:1–7)
 - **⊃** Abraham and Isaac (Genesis 22:1–18)
 - **⊃** Isaac and Rebekah (Genesis 24:61–67)

SOMETHING ELSE TO DO

Learn Hebrews 11:1–2 (NKJV). Memorize the words in **bold**.

Now faith is the substance of things hoped for, the evidence of things not seen. For by it the elders obtained a good testimony.

Learn the meaning of the vocabulary word "faith." Add the word faith to your Memory Game.



Bible Memory	Bible Memory
Bible Memory	Bible Memory

Lesson 25—Memorize Verse He shall bruise your head, and you shall bruise His heel. Genesis 3:15 (NKJV)	Lesson 31—Memorize Verse He saw the Spirit of God descending upon Him. And a voice came from heaven, saying, "This is My beloved Son, in whom I am well pleased." Matthew 3:16–17 (NKJV)
Lesson 26—Memorize Verse Also for Adam and his wife the LORD God made tunics of skin, and clothed them. Genesis 3:21 (NKJV)	Lesson 32—Memorize Verse But the Helper, the Holy Spirit, whom the Father will send in My name, He will teach you all things. John 14:26 (NKJV)
Lesson 27—Memorize Verse For God so loved the world that He gave His only begotten Son, that whoever believes in Him should not perish, but have everlasting life. John 3:16 (NKJV)	Let each one of you so love his own wife as himself, and let the wife see that she respects her husband. Ephesians 5:33 (NKJV)
Lesson 28—Memorize Verse What shall we say then? Shall we continue in sin that grace may abound? Certainly not! Romans 6:1–2 (NKJV)	Lesson 34—Memorize Verse Husbands, love your wives, just as Christ also loved the church and gave Himself for her. Ephesians 5:25 (NKJV)
Lesson 29—Memorize Verse For whoever does the will of God is My brother and My sister and mother. Mark 3:35 (NKJV)	Lesson 35—Memorize Verse Fathers, do not provoke your children to wrath, but bring them up in the training and admonition of the Lord. Ephesians 6:4 (NKJV)
Lesson 30—Memorize Verse You shall love the LORD your God with all your heart, with all your soul, and with all your mind [and] You shall love your neighbor as yourself Matthew 22:37, 39 (NKJV)	Lesson 36—Memorize Verse For whom the Lord loves He chastens, and scourges every son whom He receives. Hebrews 12:6 (NKJV)

Memory Game	Memory Game
Memory Game	Memory Game

• • • • • • • • • • • • • • • • • • • •	• • • • • • • • • • • • • • • • • • • •
selfish	to care about yourself more than others
bride	another name for wife bride
discipline	to correct the behavior of someone
honor	to obey and respect
faith	believing in something you cannot see
martyr	someone who dies because of his or her belief in God martyr