

Writing with Power

Second Edition

Michael McHugh



Christian Liberty Academy Handwriting Program

Copyright © 2003 Christian Liberty Press

2019 Printing

All rights reserved. No part of this book may be reproduced or transmitted in any form or by any means, electronic or mechanical, without written permission from the publisher. Brief quotations embodied in critical articles or reviews are permitted.

Written by Michael J. McHugh Copy editing by Christopher Kou Cover design by Robert Fine Layout and graphics by Christopher and Timothy Kou at **imagineering studios, inc.**

A publication of *Christian Liberty Press* 502 West Euclid Avenue Arlington Heights, IL 60004 www.christianlibertypress.com

ISBN 978-1-930367-41-8

Text set in Berkeley Handwriting set in Zaner-Bloser except for "Q" and "k," and "," Printed in the United States of America

Contents

Preface 1
Proper Writing Posture
Introduction to Parents
Lowercase Cursive
Small Letters a-h 4
Addressing an Envelope
Small Letters i-j
Evaluation Page 10
Gen. Douglas MacArthur
Small Letters k-t 12
Writing a Short Letter
Small Letters u-v
Crossword Puzzle
Small Letters w-z
Evaluation Page
Abigail Adams

Manuscript Maintenance

Write a Picture Title	24
Word Associations	25
Write a Headline	26

Uppercase Cursive

Capital Letters A-Z	27
Business Letters	32
Evaluation Page	34
Theodore Roosevelt	35
Crossword Puzzle	36
Creating Words	37
Calendar	39
Connecting Letters	40
Spacing Exercise	41
Abbreviations	43
Word Store	45
Alphabetizing	46
Susanna Wesley	48
Evaluation Page	49
Spacing Exercise	50
Writing Exercise.	51
Bible Books	52
Oceans and Continents	54
Writing Exercise.	55
Evaluation Page	59

Lowercase Cursive Alphabet

······Headline à là c' d' & 1Midline ·····Baseline 1 $\sqrt{2}$

Uppercase Cursive Alphabet

····HeadlineMidline ······Baseline 1-2/ ر م م U^{-}

Numbers

1 $\frac{2}{3}$ 4

Preface

This is the fifth text in the Christian Liberty Academy handwriting series. We remind you that one key to teaching success is reducing frustration in both parent and student. A wise teacher will not fail to take into account the maturity of the children so they can enjoy their handwriting activities without constant boredom or extreme fatigue. Learning need not be a tedious exercise. The staff at Christian Liberty Academy has taken care to design each lesson to fit the attention span of the average primary student. Patience, prayer, and persistence are indispensable for success in teaching primary handwriting.

It is very important for instructors to realize that extra drill work (on the blackboard and practice paper) must be assigned for each and every concept in the textbook. In addition, have the students practice each exercise before writing their work in the book.

Both gross and fine motor skills are involved in handwriting. Certain abilities are generally found at this level of development:

- 1. Good control of pencils, scissors, buttons, and zippers.
- 2. Ability to follow a series of spoken or written directions.
- 3. Ability to trace lines.
- 4. Ability to draw figures such as circles and squares.
- 5. Ability to distinguish between proper and improper spacing.

This text contains activities to develop and maintain the above skills.

Good handwriting is an essential skill of expression and communication. Time spent on handwriting is well spent. May the God of all grace help you develop students who will desire to write legibly and attractively for the glory of God.

In Christian fellowship, Michael J. McHugh

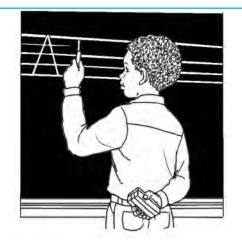
Proper Writing Posture



Some children write with their left hand. This picture shows how they should sit when they write.



Some children write with their left hand. This picture shows how they should hold their pencil.




Some children write with their left hand. This picture shows how they should stand at the chalkboard.



Some children write with their right hand. This picture shows how they should sit when they write.



Some children write with their right hand. This picture shows how they should hold their pencil.



Some children write with their right hand. This picture shows how they should stand at the chalkboard.

Introduction to Parents

In this text you will be asking your students to take more responsibility for their handwriting skills. This text will cover the principles of advanced cursive. Therefore, you will be asking your students to evaluate their own developing writing ability.

Before you begin, make sure your students have the proper readiness skills:

- 1. Can the students hold the pencil in a correct fashion?
- 2. Do the students recognize the difference in forms of letters and words?
- 3. Do the students appreciate handwriting as a means of communication?
- 4. Are the students reasonably able to copy a letter?

To improve fine motor skills and eye-coordination, make sure your students have ample opportunity to cut and paste, use paint brushes, draw with chalk on a board, create with clay, play ball, build with blocks, hammer pegs, and finger-paint. All these playful activities develop and strengthen the skill necessary for handwriting.

Proper forming of letters requires complete relaxation of all the muscles not directly involved in the act of writing: the fingers and wrist should be relaxed, not tense. The forearm should pivot on the elbow to direct hand and pencil along the horizontal line of the paper.

To help students get ready to write, they should be taught to:

- 1. Sit up straight, leaning forward slightly
- 2. Rest both arms on the desk
- 3. Keep both feet on the floor
- 4. Relax

Handwriting will improve if practiced every day. Fifteen to twenty minutes a day is sufficient at this grade level. If the student is improving at a slower pace than is reasonable, chances are that the student needs more time doing readiness activities first. Don't be tempted to increase handwriting practice time–when readiness skills are developed enough, the student will improve in handwriting skills most efficiently without being pushed.

Left-Handedness

Make sure your students are using the hand that is most natural for them. If you are unsure, watch to see which hand your student uses to reach for things, which foot starts a flight of stairs, which hand he uses to throw a ball, and with which hand the student has the best fine motor skills (coloring, inserting a key, picking up a coin). The hand that predominates is the hand to be encouraged. Remember that left-handed students will have a more difficult task, because the movement from left to right across the page is awkward for the left hand.

A Contraction				
ant	bat			
Practice the small letter "a."				
a a				
Practice the small letter "b."				
Write a sentence using the word "ant."				
Write a sentence using the word "bat."				

Provide extra practice as needed on separate lined paper.

Addressing an Envelope

Copy the addressed envelope using the lines at the bottom of the page. Be sure to address the envelope in block form and place the return address correctly. Watch your slant and make each letter touch the baseline where it should. This exercise is for practice purposes. When addressing a real envelope, the postal service recommends that you write the addresses in manuscript form.

Jane Cooper 4800 Beach Avenue Hammond, M 46367 Mrs. Elizabeth Cooper 4/7 Illinois Avenue Atlantic City, NJ 08401

Writing a Short Letter

Copyright © 2003 Christian Liberty Press

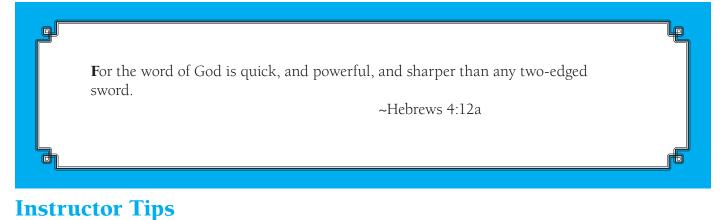
Write a letter to a friend. The main point of your letter should be to encourage a friend to read the Bible every day.

	Your address
	Today's date
Dear	,
	Sincerely,

Your name

The second secon				
yak	zebra			
Practice the small letter "y."				
<u>yy</u>	·			
Practice the small letter "z."				
<u> 8</u>	·			
Write a sentence using the word "yak."				
Write a sentence using the word "zebra."				
	·			

Provide extra practice as needed on separate lined paper.



Help your students with difficult connecting strokes. Practice on extra paper before writing in the book is encouraged.

Chapter Check-up

Are you ready to write? Do your best work as you copy this sentence. **The world was created by the word of God.**

Answer the following questions.

Circle

1.	Do all my letters slant in the same direction?	Yes	No
2.	Am I shaping every letter correctly?	Yes	No
3.	Are all the letters in one word connected?	Yes	No
4.	Am I spacing letters evenly?	Yes	No
5.	Am I leaving space between words?	Yes	No
6.	Am I leaving extra space between sentences?	Yes	No
7.	Am I remembering punctuation?	Yes	No
8.	Am I remembering to capitalize?	Yes	No


Letters I write well:

Letters I need to practice:



Abigail Adams (1744-1818)

Abigail received her primary education at home when she was young. In later years, Abigail married John Adams, who became America's second President. Abigail Adams became a devoted Christian mother who was well respected for her strong moral character and tender heart. In your best penmanship, write down two reasons why the United States needs to have godly mothers who will be faithful to their duties.



Write a Headline

You are a newspaper editor! In your best printing, write a headline for each paragraph. A good headline is short but covers the most important facts of the story or paragraph.

Our dog, Sarah, had puppies yesterday. There were four puppies. Two looked like her, and one looked like it's father. One was a mixture of Sarah and the other dog. Their names are Ruff, Peewee, Scarf, and Missy.

Last week the Templetons went to the museum. They spent most of the time looking at the Indian exhibit, because Jaime and his sister, Lois, are interested in the Indian homes and costumes. One thing they saw was a Pawnee earth lodge. The Pawnees lived in Nebraska in houses made of earth. They moved to Oklahoma in 1876.

Three things needed for fishing are bait, a hook, and some line. A pole makes fishing easier, but it is not needed. Worms are a good bait for many fish, but some fish like insects, minnows, or crayfish. It is very important to be quiet when fishing. Fish can hear in the water, and they will not bite if they are frightened.

Benjamin Franklin was one of the men who helped organize the colonies into the United States. He accomplished many things. He wrote and printed a magazine called "Poor Richard's Almanac," he invented a more efficient stove for heating, and proved that lightning and electricity were different forms of the same thing. He was also an accomplished swimmer. He was not too shy to try anything that caught his interest.

There were no horses in America when the first settlers arrived from Europe. All the horses in America are settlers from Europe, too. Most of the wild horses here came from horses that escaped from the Spanish explorers. Before the Europeans brought horses to America, the Plains Indians hunted buffalo on foot.

Practice Exercises

Practice writing the capital letters in cursive style.


Practice the capital letter "G."

Practice the capital letter "H." Practice the capital letter "I." _____ Practice the capital letter "J." ____ Practice the capital letter "K." _ _ _ _ _ _ _ _ _ Practice the capital letter "L." ____ Write the word "Jesus" three times.

Creating Words

See how many words you can make using the letters in the words below. Use each letter only once as you make new words. One word, for example, is *pop*. Try to make at least ten new words.

porcupine



radiological

Alphabetizing

How do we alphabetize words that begin with the same letter? We have to look at the second letter, and put those into alphabetical order just like in the dictionary. These words are in alphabetical order.

able acre add after age ahead air ajar

See if you can put the following words in alphabetical order.

breal	k bea	n bio	cycle	blue
mat	mine	mut	t m	oon meat
nod	neat	nut	nail	nice
old	over	oat	on	open
Some act	times the bug	ab		ond letters are both used to put words in alphabetical order. ac re ba ll be ll ca ll cr ew cu t
dune	cat	but	dot	bat cup
Here's	s a really meal	hard o bill		eady? de bat acre bend older eat

For in Christ dwelleth all the fulness of the Godhead bodily. And ye are complete in Him, which is the head of all principality and power.

~Colossians 2:9-10

Instructor Tips

a

Help your students with difficult connecting strokes. Practice on extra paper should be encouraged.

Chapter Check-up

Are you ready to write? Do your best work as you copy this sentence. Jesus Christ is King of Kings and very God.

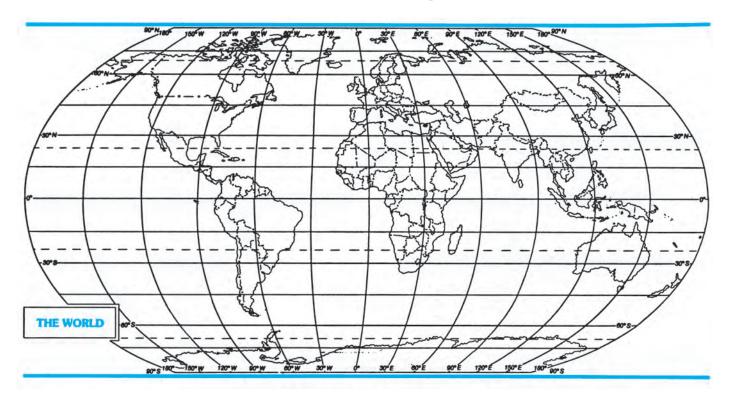
A	nswer the following questions.	Circle		
1.	Do all my letters slant in the same direction?	Yes	No	
2.	Am I shaping every letter correctly?	Yes	No	
3.	Are all the letters in one word connected?	Yes	No	
4.	Am I spacing letters evenly?	Yes	No	
5.	Am I leaving space between words?	Yes	No	
6.	Am I leaving extra space between sentences?	Yes	No	
7.	Am I remembering punctuation?	Yes	No	
8.	Am I remembering to capitalize?	Yes	No	

Letters I write well:

Letters I need to practice:


Oceans and Continents

Write the names of the oceans and continents in the spaces below.



Oceans

Continents



Writing Exercise

Complete the paragraph with your own words in cursive style.

I think learning at home has helped me because

